# Energy Efficiency – the first fuel for the EU Economy How to drive new finance for energy efficiency investments

Final Report - Covering Buildings and Industry

Launch Presentation, EC Conference, Brussels

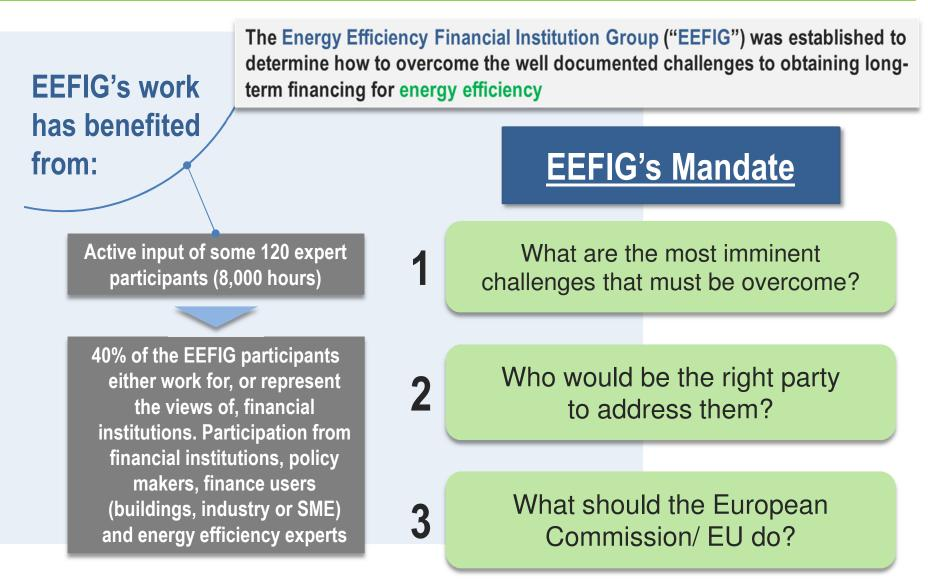


Presented by

EEFIG Rapporteur, Peter Sweatman on February 26th 2015

## How to Increase the Flow of Energy Efficiency Investments in EU





## EEFIG's 120 Participants Represent over 100 Organizations



ABB Agentschap NL Allianz Global Investors Europe GmbH Allianz Climate Solutions Allianz Real Estate ASN Bank Aurubis Belgium N.V./S.A. Aviva Investors Bank Nederlandse Gemeenten (BNG) Bank of Valetta p.l.c. Banque Public d' Investissement Belesco asbl Belfius Bloomberg New Energy Finance **BNG Bank BNP** Paribas Asset Management **BNP** Paribas Investment Partners Buildings Performance Institute Europe (BPIE) Caisse des Dépôts et Consignations Cassa Depositi e Prestiti CDC Climat CECIMO Cembureau Citi Handlowv Bank Handlowy w Warszawie S.A. Climate Strategy & Partners Cogen Europe Credit Suisse Securities (Europe) Limited Deneff Deutsche Bank DNV GL E3G EASME

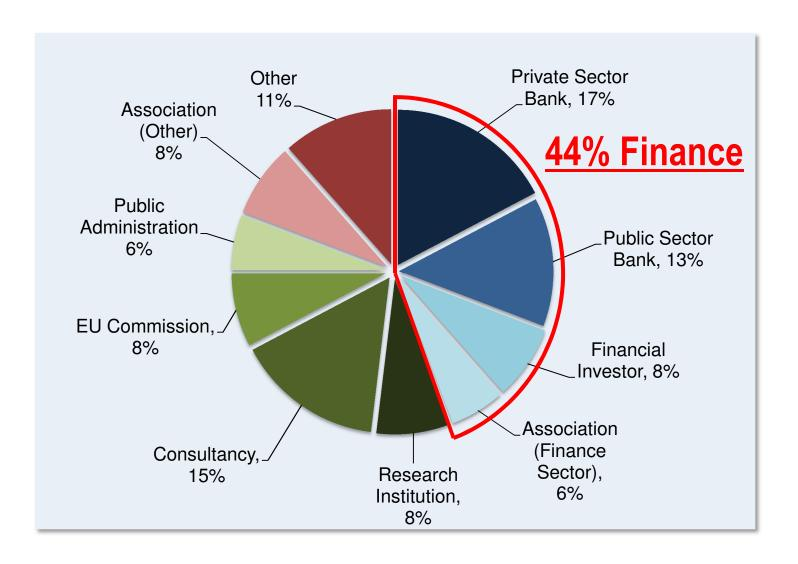
European Commission (EC) Econoler EDF FENICE EEP – Institute for Energy Efficiency in Production, University of Stuttgart Energy Efficiency in Industrial Processes (EEIP) **EFIEES** Efinovia Europe EIIF Emerson Electric Co. European Association of Energy Service Companies (eu.esco) European Builders Confederation (EBC) EuroACE Eurobank Ergasias SA Eurochambres European Association of Public Banks (EAPB) European Bank for Reconstruction and Development (EBRD) **European Climate Foundation** European Investment Bank (EIB) European Property Federation FIEC (European Construction Industry Federation) Green Investment Bank HBOR – Croatian Bank for Reconstruction and Development Hermes Investment Management Honeywell Huber Dixon Hungarian Development Bank (MFB) IFIEC (International Federation of Industrial Energy Consumers) ING Commercial Banking

International Energy Agency

Institutional Investors Group on Climate Change (IIGCC) Investor Confidence Project IPEEC KfW Bankengruppe Munich Re Network of European Financial Institutions for SMEs (NEFI) NRW Bank Orgalime Parhelion Polish Bank Association Polish National Fund for Environmental Protection and Water Management RICS Schneider Electric Siemens Siemens Financial Services GmbH Societe Generale SPIRE Spire2030 Susi Partners Sustainable Development Capital Limited Tera srl The CO-Firm GmbH The Energy Managers Turboden UNEP Finance Initiative (UNEP FI) Unicredit UNIDO - United Nations Industrial Development Organization Union Européenne de l'Artisanat et des Petites et Moyennes Entreprises – UEAPME Linkoping University World Business Council for Sustainable Development

## **EEFIG** Participant Expertise Distribution



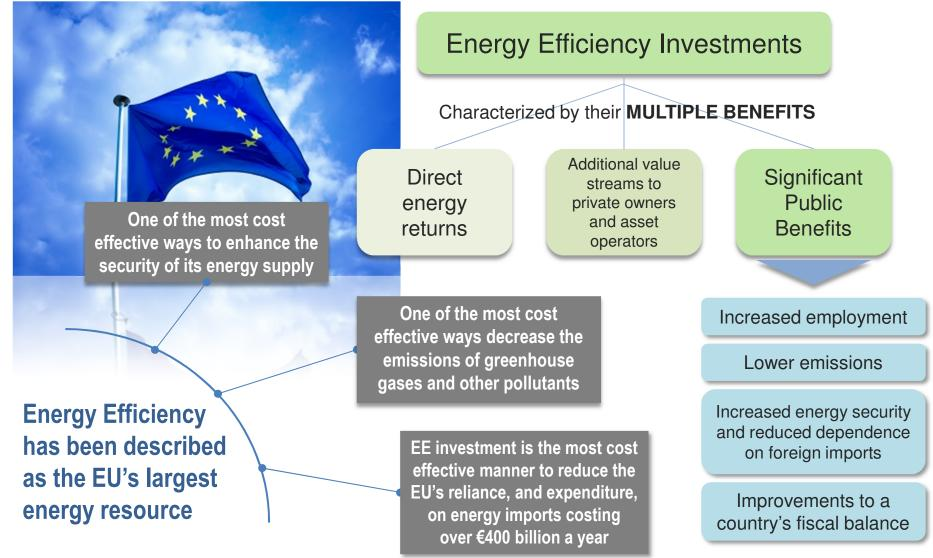


Setting the Scene: The Need for EE Investments in EU Buildings, Industry & SMEs



## Energy Efficiency is Europe's First Fuel





## Increasing Energy Efficiency Investment is a Strategic Priority



### Global Annual Investment Need (2010-2020, IEA)

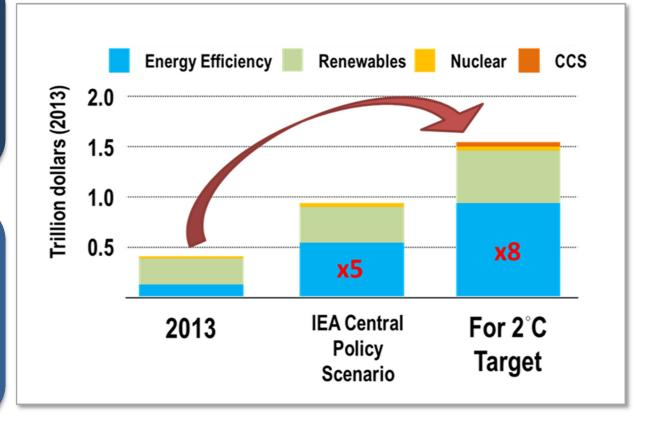
### 2014 Ceres Global:

Projects global annual investment need (2010-2020) to limit global temperature rises to a 2<sup>o</sup>C scenario:

- \$300 billion in buildings' energy systems
- \$30 billion in industry

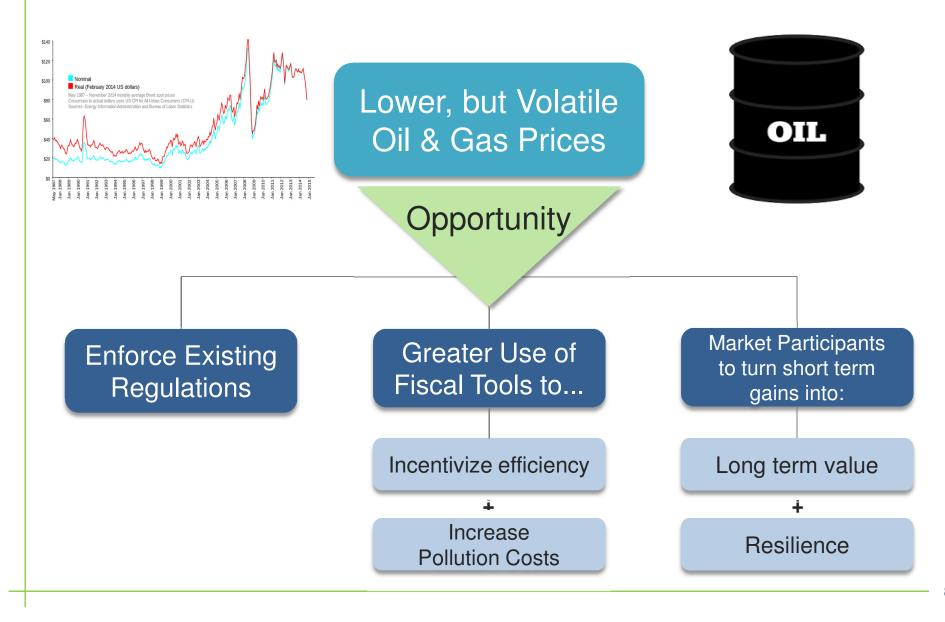
### EU needs to invest: (for 2<sup>o</sup>C scenario, IEA)

- \$1.3 trillion in energy efficiency in buildings from 2014-2035
- \$154 billion in energy efficiency in industry



## Oil & Gas Price Volatility is an Opportunity





Energy Efficiency Investments in EU Buildings



## EU Buildings are in Need of Renovation



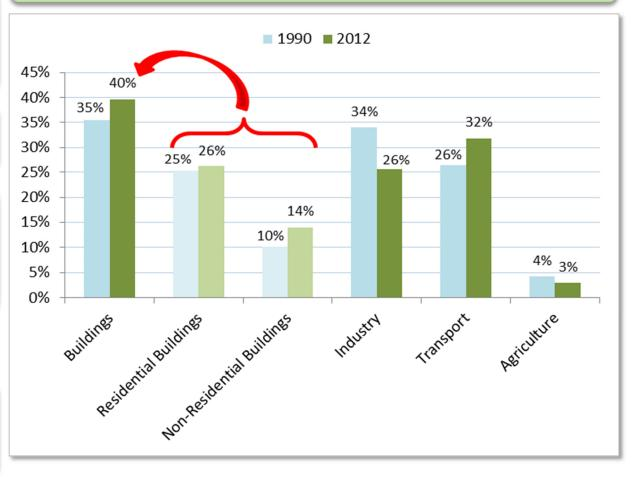
75% of Standing EU Buildings Built with no, or minimal, energy-related building codes

75%-90% of today's buildings still in use in 2050

> Low Demolition Rates + Low Renovation rates + Low Highly Energy Efficient New-build

Europe's EE challenge in buildings mainly concerns the energy efficient renovation and investments in its existing buildings stock.

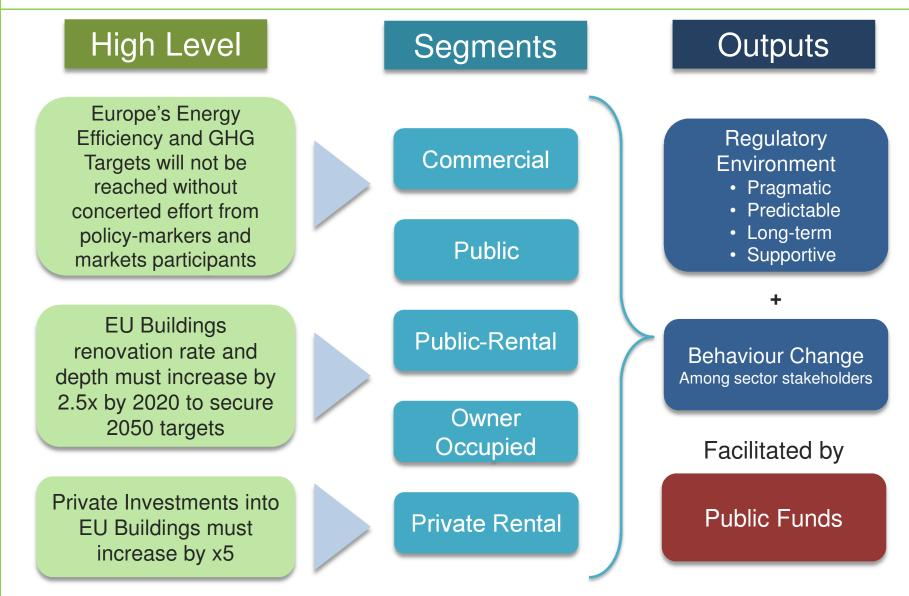
### Buildings 40% share in final energy consumption in EU-286



Graph Source: Eurostat

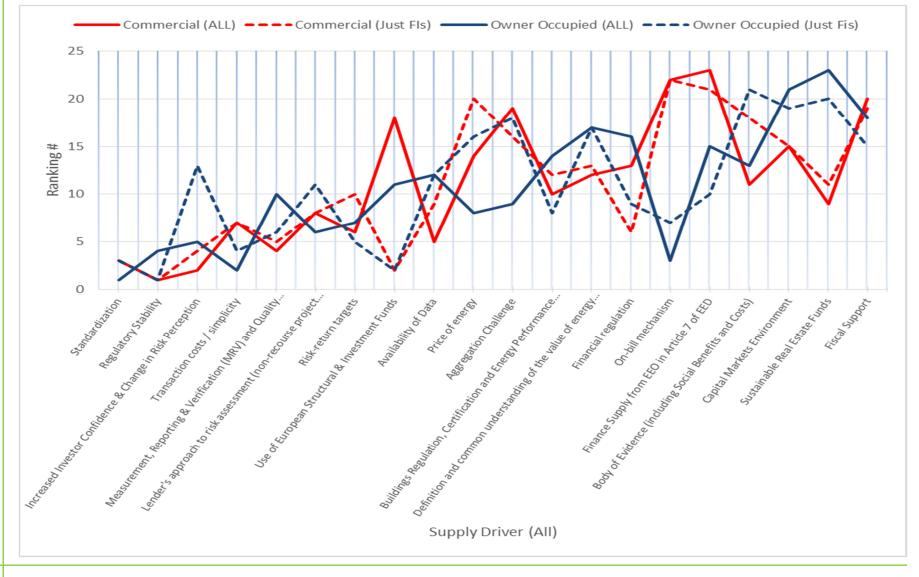
## EEFIG's Approach to EU Buildings





## Using Participant Surveys to Understand Drivers by Segment





## Demand Drivers for Energy Efficiency Investments in Buildings



Strong Regulatory Framework with Effective Enforcement of Regulation

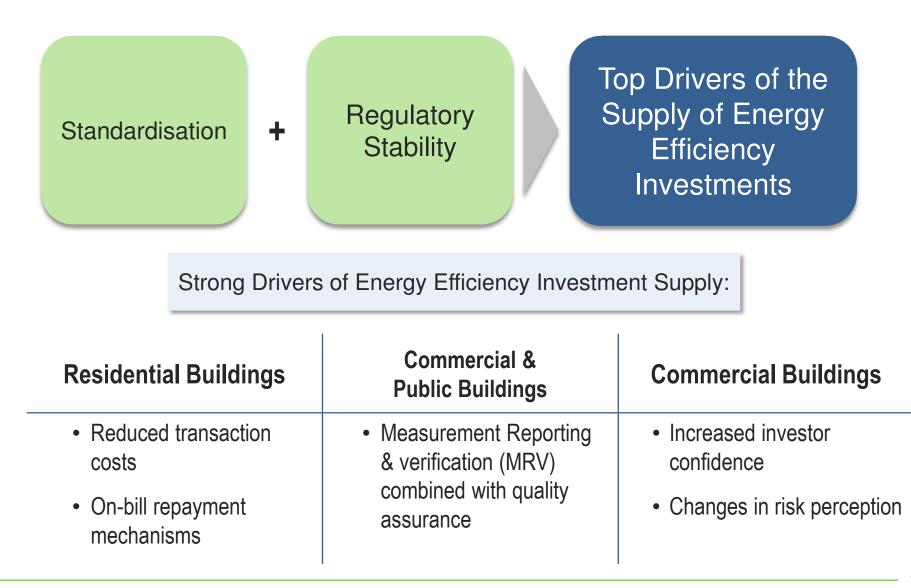
Only Demand Driver truly "Cross-cutting" across all Buildings Segments

Strong Drivers of Energy Efficiency Investment Demand:

Public Buildings	Commercial &	Commercial	Private Residential
	Public Buildings	Buildings	Buildings
<ul> <li>Rules guiding public authority accounting, procurement and reporting and facilitation</li> <li>Technical assistance</li> </ul>	<ul> <li>Awareness of the opportunities at the key decision maker level</li> <li>Buildings regulation, building certification and energy performance certificates</li> <li>Standardization</li> </ul>	<ul> <li>Clear business case</li> <li>Assured regulatory stability</li> </ul>	<ul> <li>Transaction Costs / simplicity</li> <li>Individual owner payment capacity</li> <li>Awareness, communication and marketing</li> </ul>

# Supply Drivers for Energy Efficiency Investments in Buildings





# Policy and Markets-led Approaches to Stimulate Energy Efficiency Investments in Buildings



## Policy-led Approaches

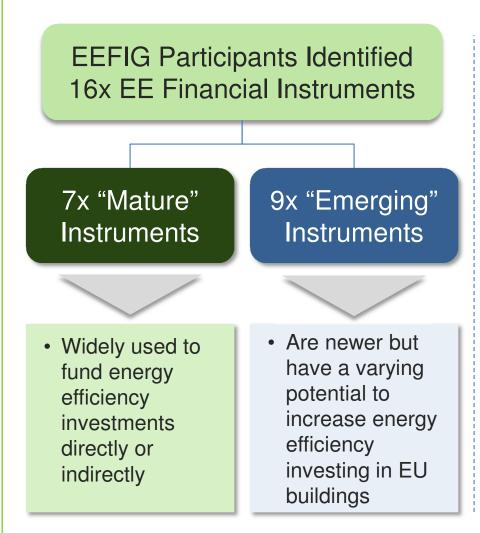
- Optimize Use of EU Structural and Investment Funds for Energy Efficiency Investments in Buildings
- Standardization and Improvement of Buildings Certification and Energy Performance
- Open Source EU Buildings Energy Database
- Industry and Finance supported National Buildings Renovation Roadmaps

Market-led Approaches

- Common Underwriting and Investment
   Procedures
- More Proactive Engagement and Continuous Improvement and Usage of Energy Performance Certificates (EPCs) from Financial Institutions
- "Operational" Energy Performance Database
- Project Ratings
- Linking impact of building energy performance with investment performance
- Life cycle portfolio-wide sustainability programmes

# EEFIG's Assessment of Financial Instruments for Energy Efficiency Investment in EU Buildings





#### Highlights from EEFIG's Survey, Working Group & Discussions

- **1. Dedicated credit lines** have the widest applicability in all buildings segments
- 2. Energy Performance Contracting is growing in commercial and public buildings
- 3. Risk-sharing facilities are proving very useful
- 4. EE investing through **direct and equity investments in real estate and infrastructure** is important
- 5. Subordinated loans and leasing are presently "niche" instruments for buildings EE
- 6. Good potential for **on-bill repayment and on**tax finance (PACE)
- 7. EE funds and Energy Service Agreements show good potential only in commercial and public buildings

# **EEFIG Recommendations for Buildings Sector**



## To Policy Makers

- Existing Buildings Regulations to be fully implemented, harmonised and consistently enforced across EU Member States
- Future Regulatory Pathways for EU Buildings should provide concerted and consistent regulatory pressure to improve the EE of buildings
- High quality decisions and low transaction costs can only be delivered by **easily accessible data and standard procedures**
- Reporting, accounting and procurement procedures must facilitate, and not hinder, appropriate energy efficiency investments in public buildings
- Reach "at-scale" energy efficiency upgrade of residential buildings by addressing specific investment demand & supply drivers of this segment plus the engagement and alignment of retail distribution channels
- To address of EE investment supply and technical assistance through the smart deployment of ESIFs 2014-2020 and Horizon 2020 into risk sharing mechanisms and project development assistance, working with partners with an successful track-record

## To Market Participants

- Engage key decision makers with a clear business case that raises their awareness of the multiple benefits of buildings' EE refurbishments with evidence
- Make it easy to get the right data to the right decision makers
- Improve the Processes and Standards for Buildings Labels, Energy Performance Certificates and Energy Codes
- Standards should be developed for each element in the energy efficiency investment process
- Leverage of private sector finance through appropriate use of ESIFs and Member States funds

# Corporate Energy Efficiency Investments (Industry & SMEs)



## EU Industry leads in EE, yet Substantial Savings Available...



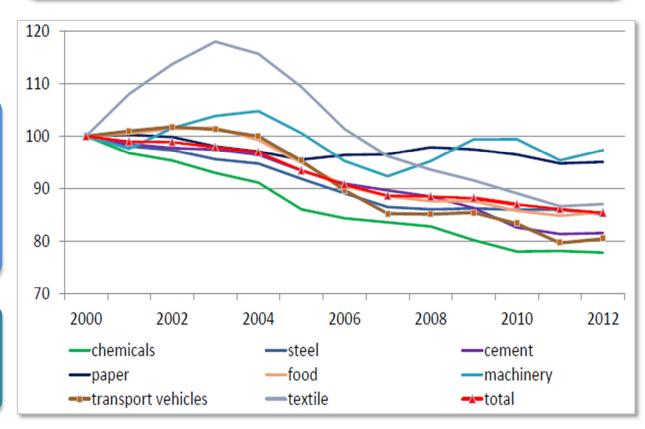
## EU Industry:

- Responsible for (26%) of European final energy consumption
- World leader in EE

## EU Industrial Energy Efficiency:

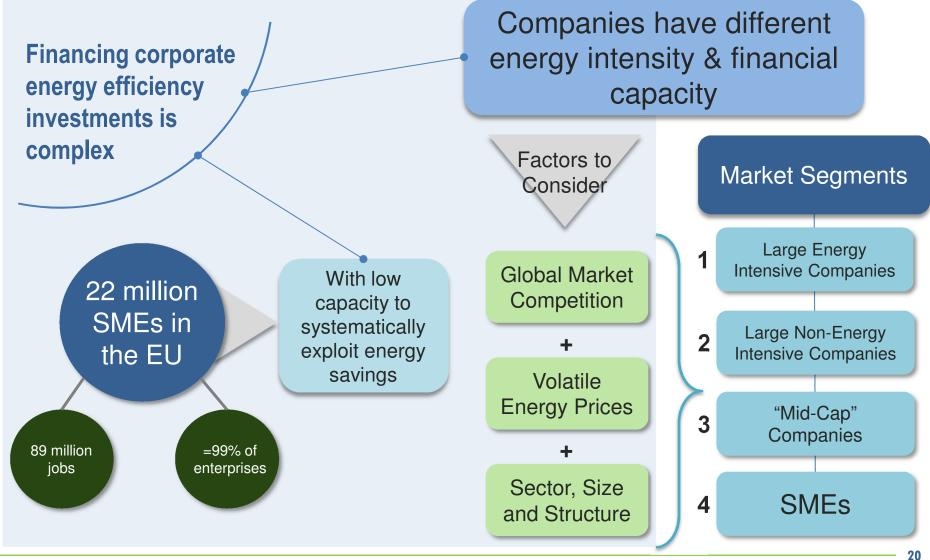
- Improved on average by 1.3% per annum over the last 15 years
- Speed of progress has been reduced since the financial crisis

Yet Potential additional savings with a 2030-2050 horizon are substantial Energy Efficiency Index (ODEX) in EU Manufacturing Industries calculated by ODYSSEE-MURE project and published November 2014, using industry data rebased from year 2000.



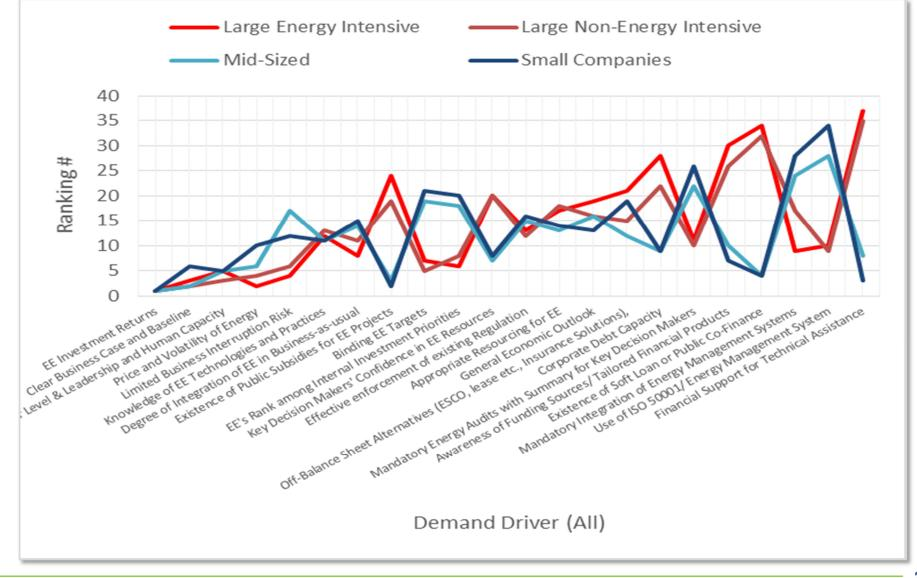
## EEFIG's Approach to EU Industry & SMEs



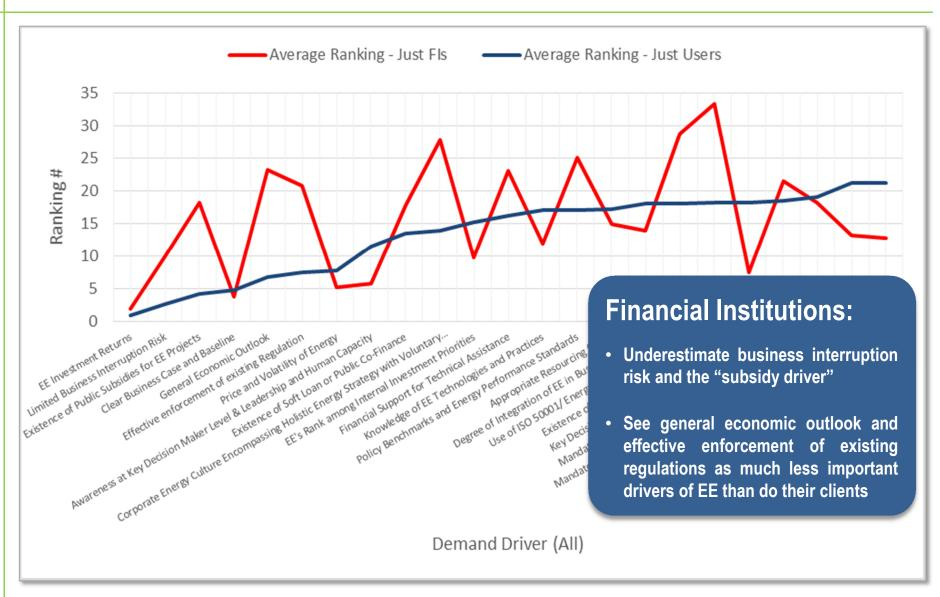


## Using Participant Surveys to Understand Drivers by Segment

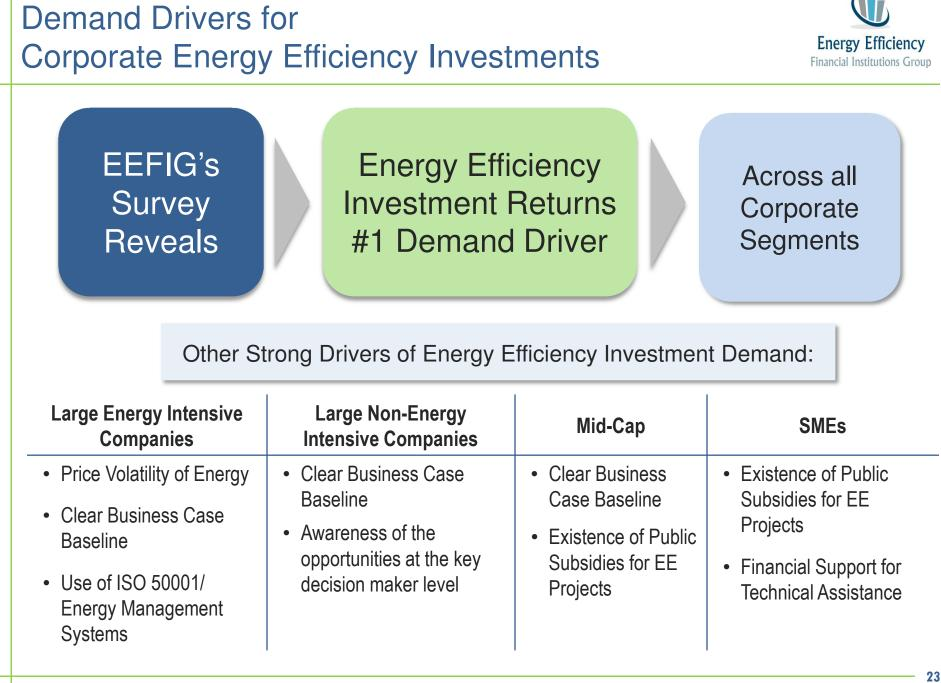




# Noticing Divergent Opinions from Financial Institutions

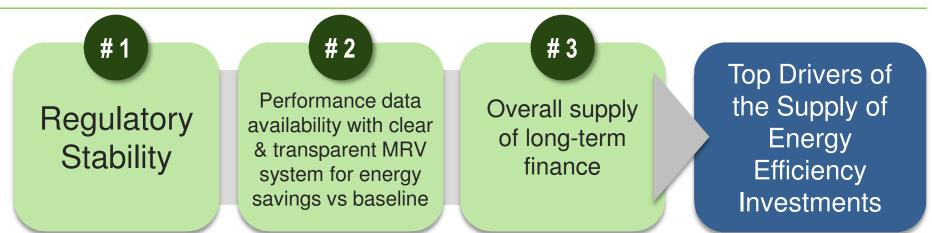


**Energy Efficiency** Financial Institutions Group



# Supply Drivers for Corporate Energy Efficiency Investments





### Other Strong Drivers of Energy Efficiency Investment Supply:

Large Energy Intensive Companies	Large Non-Energy Intensive Companies	Mid-Cap	SMEs
<ul> <li>Industry/Sector Risk</li> <li>Knowledge of EE Technologies and Necessary Skills to Assess EE Investments</li> </ul>	<ul> <li>Industry/Sector Risk</li> <li>Knowledge of EE Technologies and Necessary Skills to Assess EE Investments</li> </ul>	<ul> <li>Awareness of the opportunities at the key decision maker level</li> <li>Developed Easy-to-Use Standards for All Steps in EE Investment Process</li> </ul>	<ul> <li>Developed Easy-to-Use Standards for All Steps in EE Investment Process</li> <li>Existence of Public Subsidies for EE Projects</li> </ul>

# Approaches and Instruments to Stimulate Energy Efficiency Investments in Industry & SMEs



## Policy-led Approaches

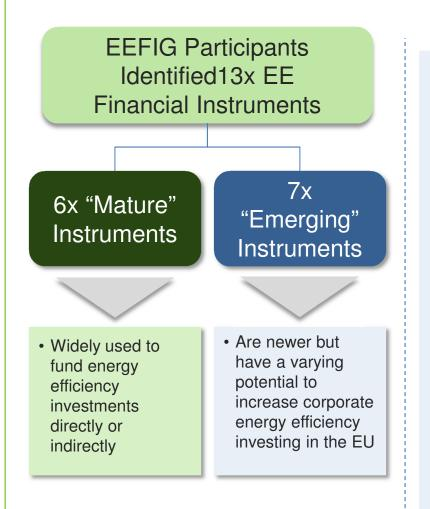
- 1. Hybrid "Carrot and Stick" policies to Encourage Energy Efficiency focus at key points in the Corporate Investment Cycle
- 2. Policy-led initiatives to incentivise the integration of Energy Management Systems and creation of senior Energy Manager roles
- 3. Open Source EU Corporate Energy Efficiency Benchmarking Databases
- 4. Industry and Finance supported Energy Efficiency Sector Pathways
- 5. Policy support for Longer-term Energy Efficiency Investment Horizons and Consideration of Multiple Benefits
- 6. Project Development Assistance Facilities for SMEs

Market-led Approaches

- 1. Energy Efficiency Investment Approach and Procedures imbedded within "Standard" Corporate Finance
- 2. Promotion of Use of ISO 50001 and Energy Management Systems within large energy consumers supported by Financial Institutions
- 3. Contribute to Energy Efficiency Performance Benchmarking Database
- 4. Raise Energy Efficiency as a **Strategic Priority at Executive Board level** and Link to Key Points in the Corporate Investment Cycle

# EEFIG's Assessment of Financial Instruments for Corporate Energy Efficiency Investing





## Highlights from EEFIG's Survey, Working Group & Discussions

- 1. Wealth of **mature financial instruments** used by all sizes of company to finance energy efficiency investments
- 2. Energy performance contracting is widespread and adaptable instrument
- 3. Dedicated credit lines wide application particularly for SMEs
- 4. Risk-sharing facilities and subordinated loans can enhance public-private finance leverage and help transition markets
- 5. Leasing can support the incorporation and uptake of highly energy efficient equipment purchases for companies
- 6. Energy efficiency funds and Energy Service Agreements show strong potential
- 7. Green bonds have strong potential to support large corporate investments in energy efficiency
- 8. A factoring fund for energy performance contracts may alleviate the balance sheets of small Energy Performance Contract providers

# **EEFIG Recommendations for Industry & SMEs**



## To Policy Makers

- Policy framework should positively support strong corporate energy efficiency investment choices at key points in their investment cycle, using a "carrot and stick" approach
- Public resources and facilitation should be engaged to establish dynamic and effective systems for sharing information and technical experience
- Ensure EU and national policies and resources are working effectively together to drive R&D and optimal energy efficiency outcomes
- Support the clarification of the regulatory, fiscal and accounting treatment and standardisation of Energy Performance Contracts
- Energy efficiency opportunity identification and investible project pipelines should be supported with Project Development Assistance facilities for SMEs

## To Market Participants

- Raise energy efficiency opportunities at board-level and implement appropriate strategic resource investments to capture their multiple benefits within the natural company investment cycle
- Financial institutions should more widely adopt existing "best practice" models to stimulate client energy efficiency investments
- Encourage and support collaborative processes and consider R&D whose objective is to reduce the cost of and improve the up-take of energy efficiency investments
- Standards should be developed for the legal terms in and process to negotiate energy performance contracts

Conclusions & Recommendations for the EU Commission





Buildings and Corporate sectors are very different Yet...

EEFIG participants identified cross-cutting themes

which provide a framework to describe challenges facing energy efficiency investing in <u>both</u> EU Buildings and Industry



# EEFIG's Recommendations to the EU Commission



## Buildings

- Ensure effective transposition and local enforcement of EU Directives and increase Commission's buildings EE resources
- Regulatory stability for EE investments via coherent, long-term EE regulatory pathway and internally consistent 2020, 2030 and 2050 targets
- Address need for high quality buildings performance data and standards
- Initiate review and benchmarking process on decision making frameworks for public buildings to remove accounting, reporting and procurement hurdles and create standard procurement procedures
- Benchmark and compare the relative successes of retail residential energy efficiency investment programmes in the Member States
- Ensure Member States adequately identify **funding for their National Buildings Renovation Strategies** (Art. 4 of Energy Efficiency Directive).

## Companies

- Ensure effective transposition of existing EU Directives ensuring increased visibility and financial rigor of energy audits
- Support regulatory stability and visibility for longterm EE, eg. negotiated voluntary industry agreements with cost effective fiscal and accounting incentives
- Address need for information and experience sharing, substantiate corporate energy efficiency metrics and procedures and consider role in process energy intensity and EE investment performance databases
- Initiate review to better understand and develop the energy performance contracting market
- Support Project Development Assistance facilities to build SME capacity and the networks which serve them.



Ensure that **new regulatory frameworks** for financial institutions **do not prejudice energy efficiency investments** 

2

Ensure technical assistance and project development assistance facilities are compatible and can be easily combined with marketbased and concessional funding

Ensure that public refinancing facilities, like those operated by the **European Central Bank, confirm eligibility for financial instruments relating to energy efficiency** 

## EEFIG Support and Legal Disclaimer ("Thank you")



EEFIG was supported by Climate Strategy and Partners (www.climatestrategy.com @ClimateSt) which was contracted to support the coordination and drafting of the EEFIG report, and supporting materials, on behalf of EEFIG and whose Chief Executive is group moderator, rapporteur and active participant in the group.

Institute Handlowv UNIDO Production Water Federation Efficiencv des E HBOR Institution 5 EC Deutsche EEIP Econoler Financia University G ati ndustr ABB Builders B ប DNV IFIEC Industry Processes NZ Munich Green

This document is a summary of the EEFIG Final Report prepared for the European Commission by the members and participants of the Energy Efficiency Financial Institutions Group ("EEFIG") as listed herein and represents a group consensus view. The views and opinions expressed herein are wholly those of EEFIG reached by consensus at the time of writing. The consensus view does not necessarily reflect, in its entirety, the individual view of the Commission nor any EEFIG member or participant nor should membership or participation in EEFIG bind any member or participant to the consensus views described here. EEFIG views and opinions are subject to change without notice. Neither EEFIG, the Commission, Climate Strategy or any individual member or participant of EEFIG may individually or collectively be held responsible for any use which may be made of the information contained herein. The examples and case studies described in this document have been provided by specific participants to EEFIG meetings and are based upon information gathered by these individuals; the references used to develop these illustrative examples (which are quoted) should always be considered as the most accurate and complete source of information. EEFIG members and participants note that many are specialists in either buildings or industrial energy efficiency and have therefore only provided input into the sections relevant to their specialist area.